

PRODUCT DATASHEET

High luminous efficiency, five years warranty HYD-409-30W 6500K



Application

- Stadium
- Park
- Large area workplace
- Packing lots
- Gymnasiums

Benefits

- · Flicker free
- Lighting coverage area is wide
- Protection against water and dust, IP65
- Adjustable support, any Angle, flexible adjustment of light direction

Features

- Warranty 5 years
- Highly transparent glass mask
- Easy and quick installation
- Thick aluminum lamp body, corrosion resistance, good heat dissipation, long service life

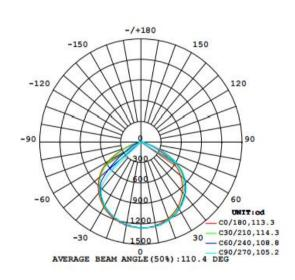



Electrical Data

Nominal wattage (W)	30W	
Nominal Voltage (V)	220-240 V	
Mains Frequency (Hz)	50/60 Hz	
Nominal Current (mA)	140	
Power Factor	0.9	
Operating mode	DOB	

Photometrical data

Luminous flux ±10% (lm)	3246 lm		
Luminous efficacy	106 lm/w		
Color temperature	6500K		
Light color (designation)	Cold White		
Color rendering index Ra	≥80		
Standard deviation of color matching	≤5 SDCM		
Luminous intensity/cd	1263		
Flickering	Flicker free		
Beam angle	110 °		



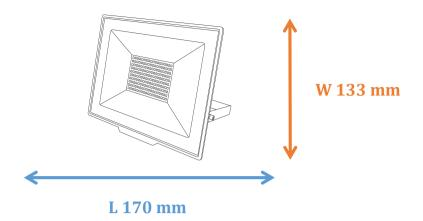


when the luminaire is at different distance.

Dimensions & Weight

Diameter (mm)	170*133
Height (mm)	26
Product weight (g)	510





Material & Colors

Product color	Black housing / White Frame		
Housing color	Black		
Body material	Aluminum		
Cover material	Glass		
Mercury content	0.0 mg		

Application & Mounting

Ambient temperature range	-10-45 °C		
Temperature range at storage	-25-60 °C		
Type of connection	Screwless terminal		
Type of protection	IP65		
Dimmable	No		
Mounting type	Put/Suspension		
Mounting location	Underground/Wall/Ceiling		
Application environment	Indoor/Outdoor		
Cut size (mm)	No		
LED module replaceable	Not replaceable		
With light source	Yes		

Certificates & Lifespan

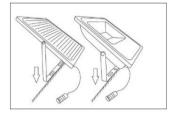
Life (h)	50,000		
Certificates	CB CE LVD EMC		
Standards	ISO9001:2015		



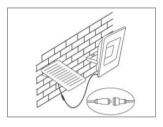
Logistical Data

Product code	Dimensions	Pcs/	G.W.	Volume
	(L*W*H)	carton	kg	CBM
HYD-409-30W	•••			•••

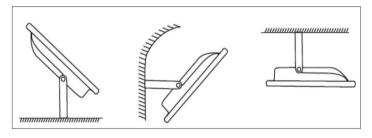
Installation Method



Fix the lamp and the solar panel with stainless steel screws.



Make sure to connect the plug firmly.



Install the LED flood lights in the ground, wall, and ceiling

Disclaimer

Subject to change without notice. Errors and omission excepted. Always make sure to use the most recent release.